

# LTBP048216-W | DATASHEET

# High Power strobed LED backlight, 48 x 216 mm illumination area, white





## **SPECIFICATIONS**

### **Lightning specifications**

Modules		1x6
Illumination area width	(mm)	48
Illumination area height	(mm)	216
Number of LEDs		288
Light color, peak wavelength		white, > 4500 K
Spectral FWHM	(nm)	-
Illuminance <sup>1</sup>	(klux)	200
Irradiance <sup>1</sup>	(W/m <sup>2</sup> )	-
Diffuser		yes
Collimation film		no

### **Electrical specifications**

Power supply mode		Strobe only, constant current driving
Peak power consumption	(W)	285.1
Max pulse current <sup>2</sup>	(A)	10.8
Typical pulse voltage	(V)	26.4
Max pulse duration	(ms)	1
Max duty cycle	(%)	1.5
Max continuous current	(mA)	30
Estimated MTBF <sup>3</sup>	(hours)	> 50000
Connector		M8
Included cable		CBLT003

### **KEY ADVANTAGES**

**Excellent uniformity** 

Test report with measured uniformity

**Ultra high-power light output and strobe mode operation** For inspection and measurement of fast moving objects and an extended LED lifetime

Suitable for frequent cleaning

Thanks to the optical grade and scratch resistant protective cover

**Wide selection and modular design** Size options range from 48 x 36 to 288 x 216 mm available in red, white, green, blue and infrared

Compact design with reduced thickness (26 mm)

Special continuous alignment mode

**Optional integrated collimation film** 

**The LTBP series** offers high power LED backlights designed to provide exceptional illumination performances and excellent uniformity.

### Mechanical specifications

Length	(mm)	60.0
Width	(mm)	236.0
Height	(mm)	26.0
Mass	(g)	1266
Clamping system		4x M6 threaded holes

### Environment

Operating temperature	(°C)	0-40
Storage temperature	(°C)	0-50
Operating relative humidity	(%)	20-85, non condensing
IP rating		IP40
Installation		Indoor use only

### Eye safety

Risk group (CEI EN 62471:2010)

010) Exempt

<sup>1</sup> Minimum value, at max driving current, on emitting surface. Where n.a. is reported data is available upon request.

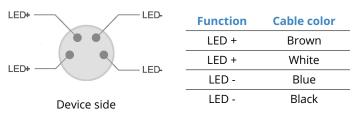
<sup>2</sup> Models where two currents are listed (such as LTBP240180-R) feature two separate channels.

<sup>3</sup> At 25°C

All product specifications and data are subject to change without notice to improve reliability, functionality, design or other. Photos and pictures are for illustration purposes only. Data are reported by design, actual lens performance may vary due to manufacturing tolerances.



# **CONNECTOR PINOUT**



# LED color spectrum

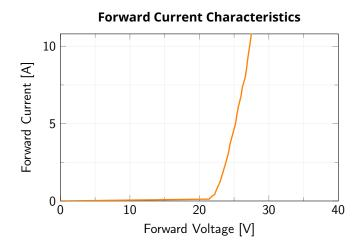
# $\begin{array}{c} 1\\ 0.8\\ 0.6\\ 0.4\\ 0.2\\ 0\\ 400\\ 500\\ 600\\ 700\\ 800\\ \end{array}$

### **COMPATIBLE PRODUCTS**

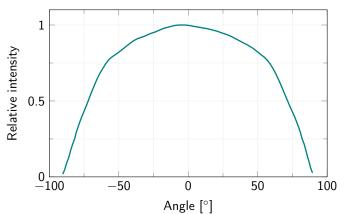
Full list of compatible products available here.



A wide selection of innovative machine vision components.



Emission angle



All product specifications and data are subject to change without notice to improve reliability, functionality, design or other. Photos and pictures are for illustration purposes only. Data are reported by design, actual lens performance may vary due to manufacturing tolerances.